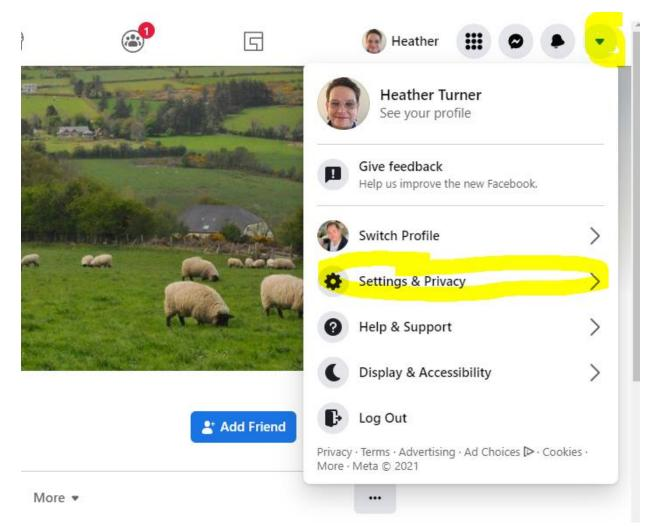
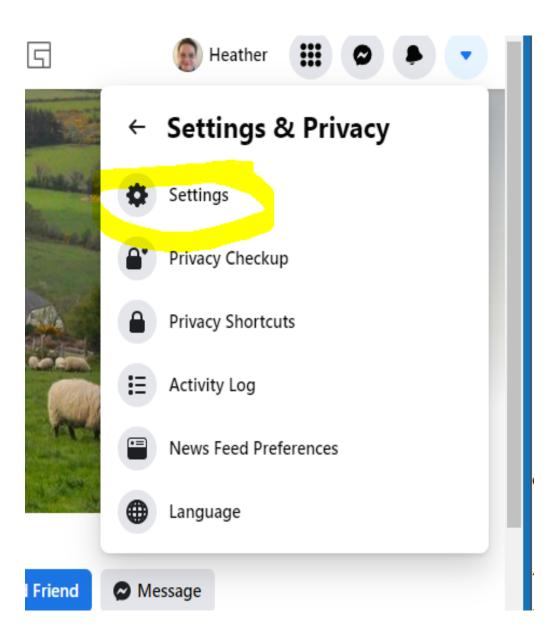
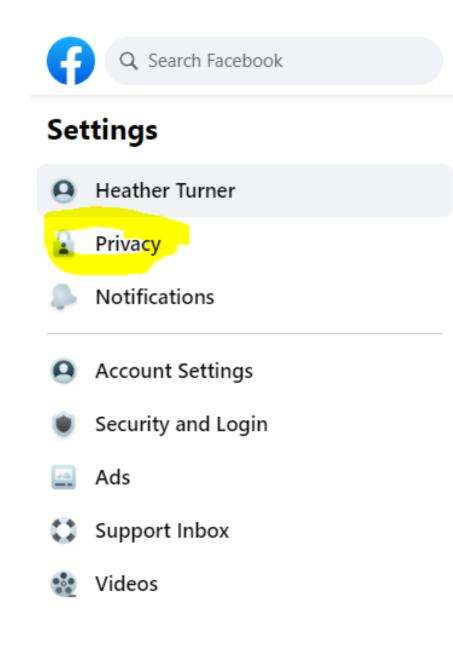
## Top right logged into your personal Facebook account







## General Profile Se

▶

Name

 $\widehat{\mathbf{w}}$ 

Username

## Memorialization Settin

Settings - Privacy Privacy	Privacy Settings and Tools			
Privacy	Privacy shortcuts	Check a few important settings Quickly review some important settings to make sure you're sharing with the people yo	ou want.	
Your Facebook Information Face Recognition		Manage your profile Go to your profile to change your profile info privacy, like who can see your birthday or	relationships	
Profile and Tagging		Learn more with Privacy Basics Get answers to common questions with this interactive guide.		
<ul><li>Public Posts</li><li>Blocking</li></ul>	Your Activity	Who can see your future posts?	Friends except	Edit
Stories		Review all your posts and things you're tagged in		Use Activity Log
Journalist Resources		Limit the audience for posts you've shared with friends of friends or Public?		Limit Past Posts
		Who can see the people, Pages and lists you follow?	Only me	Edit
	How People Find and Contact You	Who can send you friend requests?	Everyone	Edit
		Who can see your friends list? Remember, your friends control who can see their friendships on their own Timelines. If people can see your friendship on another timeline, they'll be able to see it in News Feed, search and other places on Facebook. If you set this to Only me, only you will be able to see your full friends list on your timeline. Other people will see only mutual friends.	Only me	Edit

Who can look you up using the email address you provided?

Who can loak you up using the phone pumber you provided?

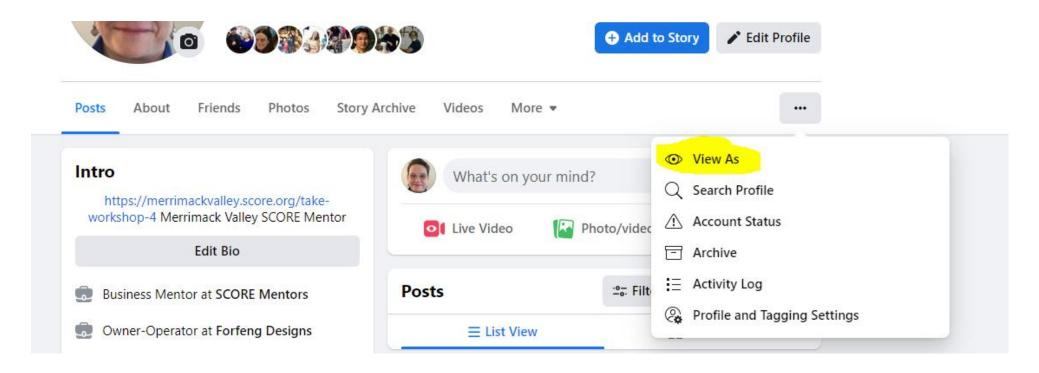
Only me

Only ma

Edit

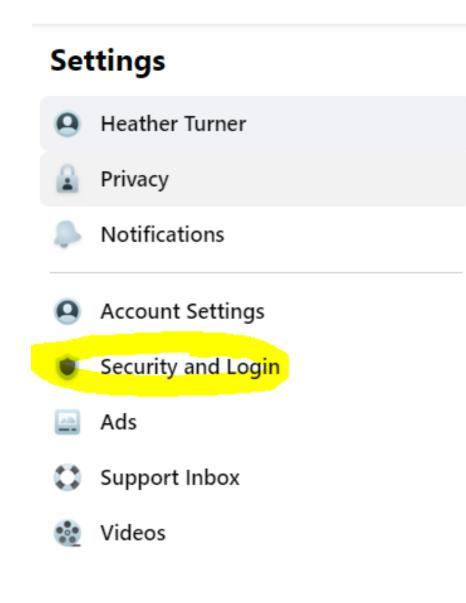
m dit

To check what others see, ie you may want to change the exposure of some of your information and the privacy level of other posts as well



If you think your account HAS been compromised, don't just change your password, check for any external applications that may have access to your account FIRST and then change your password.

Same first two steps as locking down your friends list:



Name

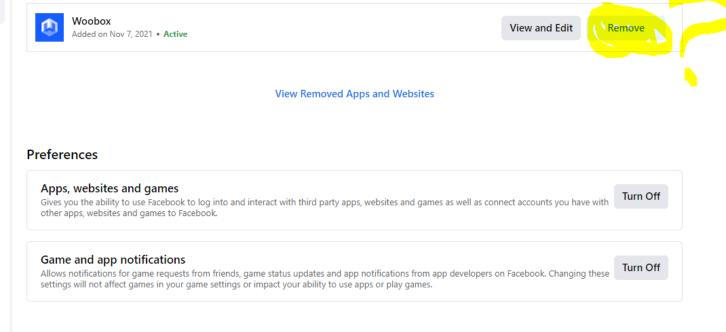
Usernar

Memoria



## **Apps and Websites**

These are the apps and websites you've connected to your Facebook account. They have ongoing access to information you've shared with them. You can manage what you're sharing with an app or remove it completely. Removed apps can no longer access non-public information previously shared, but may still have what they received while their connections were active. Learn more



If you don't recognize the app or are unsure of the security or safety of the app, remove it.

If you have linked your Business Facebook account to Instagram you won't see this here and you can't unlink it from here.